# Spring Probes

Loose Probe & Connector Solutions



# Spring Probe Technology

Smiths Interconnect is the world leader in spring contact probe design and the industry's expert in applying spring probes as connector contacts. Embodied in our connector products, probes are an enabling technology that fundamentally changes the capabilities of the products in which they are incorporated.



# Features

#### Low Profile, High Compliance Ratio

Spring probe technology permits a very high compliance-to-length ratio. This allows Smiths Interconnect to design connectors as dense as 2mm, while maintaining 0.5mm of compliance. Spring probe connectors are low profile designs which are forgiving of challenging mating conditions and vibration environments.

#### High Frequency

A short signal path, combined with design and signal integrity expertise, ensures remarkable connector solutions for both analog and digital applications.

#### Low Stable Resistance

Smiths Interconnect's spring probes feature several innovations for control of DC performance. Advanced biasing techniques provide excellent stability of contact resistance, even under conditions of heavy shock and vibration. Our connectors can be designed to withstand up to 30 A of current.

#### Higher Current Ratings

The design parameters of the contact (e.g., the number, diameter and angle of the wires) may be modified for any requirement. The number of wires can be increased so the contact area is distributed over a larger surface. Thus, the high current carried by each wire, because of its intimate line contact, can be multiplied many times.

#### High Insertion Life

Spring contact probes are capable of remarkable longevity from 20K to 300K cycles based on design. Our probes are driven by helical coil springs, which maintain a constant force of contact over millions of cycles. Our extensive plating and materials knowledge combined with engineering expertise, delivers contacts that exceed the highest customer specifications for insertion life.

# Benefits

#### **Excellent for Blind Mate**

Spring probe connectors are compliant on the surface of their mating half, rather than extending into it as with conventional pin and socket connectors, allowing unique blind-mate capabilities. Designed to engage and disengage at a 90° angle to its target and wiping into position to clear contaminants, probe technology is an ideal approach to quick-disconnect applications.

#### **Exceptional Misalignment Tolerance**

Spring probes require a flat pad for their target; providing contact if the probe's tip touches any point within the target's diameter. This ensures their forgiveness of any X, Y, Z, angular or rotational misalignment.

#### **Environmentally Sealed**

Smiths Interconnect's application expertise and the durable nature of spring probes allows for connectors which are designed for high performance in the harshest conditions. IP68 and MIL810 requirements can be accommodated without sacrificing performance.

#### Shock & Vibration

Spring contact probes provide a constant force against the mating contact surface, ensuring uninterrupted contact and easily absorbing and compensating for movement seen during shock and vibration.

#### Spring Probe Connectors

Spring contact probes provide repeatable contact in the field for modular components, reduce costs and eliminate cable connections by providing a dependable direct connection in rotating or sliding joints.

2

# Contents

#### PCB Surface Mount

Dimensions and Specifications	
PCB Thru-hole	1
Dimensions and Specifications         101438 Probe         100671 Probe         101506 Probe         101294 Probe         100803 Probe         101190 Probe         100606 Probe         100891 Probe         100410 Probe         101500 Probe         101402 Probe         101804 Probe         101805 Probe         101805 Probe         100410 Probe         101402 Probe         101712 Probe	5 6 7 7 8 8 9 9 10 10
101712 Probe	
Solder Cup	
Dimensions and Specifications 101247 Probe 101628 Probe 101679 Probe 101119 Probe	12 12 13
Interposer	
Dimensions and Specifications 101111 Probe 102197 Probe 101367 Probe Target Contacts	14 14
Dimensions and Specifications	15
PI-5327 PI-5328 PI-5329 PI-5330	15 15 15
	13

### Disclaimer 2023

All of the information included in this catalogue is believed to be accurate at the time of printing. It is recommended, however, that users should independently evaluate the suitability of each product for their intended application and be sure that each product is properly installed, used and maintained to achieve desired results.


Smiths Interconnect makes no warranties as to the accuracy or completeness of the information, and disclaims any liability regarding its use.

Smiths Interconnect reserves the right to modify design and specifications, in order to improve quality, keep pace with technological development or meet specific production requirements.

No reproduction or use without express permission of editorial and pictorial content, in any manner.

# PCB Surface Mount Dimensions and Specifications

#### 101530 Probe



Probe Specifications	
Minimum Centers	0.07 (1.78)
Current Rating	1 A continuous (individual probe in free air @ ambient temperature)
Spring Force	71 g @ 0.042 (1.07) travel
Typical Resistance	<50 mΩ
Maximum Travel	0.05 (1.27)
Working Travel	0.042 (1.07)

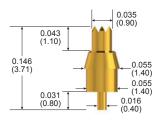
Materials	
Barrel	Brass, gold plated
Spring	Stainless steel
Plunger	Full-hard beryllium copper, gold plated

How to Order	
Part Number	101530-000

# PCB Thru-hole Dimensions and Specifications

#### 101438 Probe

Also available as Connector Probes



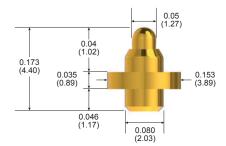
Probe Specifications	
Minimum Centers	0.08 (2.03)
Current Rating	1 A continuous (individual probe in free air @ ambient temperature)
Spring Force	99 g @ 0.02 (0.51) travel
Typical Resistance	<10 mΩ
Maximum Travel	0.039 (0.99)
Working Travel	0.02 (0.51)

Materials	
Barrel	Brass, gold plated
Spring	Stainless steel, gold plated
Plunger	Beryllium copper, gold plated

How to Order	
Part Number	101438-000

## 100671 Probe

Also available as Connector Probes



Probe Specifications	
Minimum Centers	0.175 (4.45)
Current Rating	3 A continuous (individual probe in free air @ ambient temperature)
Spring Force	145 g @ 0.027 (0.69) travel
Typical Resistance	<10 mΩ
Maximum Travel	0.04 (1.02)*
Working Travel	0.027 (0.69)

Materials	
Barrel	Nickel/silver, gold plated
Spring	Stainless steel, gold plated
Plunger	Beryllium copper, gold plated

How to Order	
Part Number	100671-000

\*Not recommended for use at maximum travel

Spring Probes

0.019 (0.48)

→ 0.027 (0.69)

# smiths interconnect

# 101506 Probe

Also available as Connector Probes

0.17 (4.32) 0.028 (0.71)

0.095 (2.41)


Probe Specifications	
Minimum Centers	0.05 (1.27)
Current Rating	5 A continuous (individual probe in free air @ ambient temperature)
Spring Force	39 g @ 0.02 (0.51) travel
Typical Resistance	<20 mΩ
Maximum Travel	0.028 (0.71)
Working Travel	0.02 (0.51)

Materials	
Barrel	Nickel/silver, gold plated
Spring	Stainless steel, gold plated
Plunger	Beryllium copper, gold plated

How to Order	
Part Number	101506-000

# 101294 Probe

Also available as Connector Probes



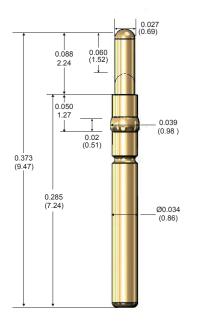
Probe Specifications	
Minimum Centers	0.05 (1.27)
Current Rating	5 A continuous (individual probe in free air @ ambient temperature)
Spring Force	26 g @ 0.02 (0.51) travel
Typical Resistance	<20 mΩ
Maximum Travel	0.027 (0.69)
Working Travel	0.02 (0.51)

Materials	
Barrel	Nickel/silver, gold plated
Spring	Stainless steel, gold plated
Plunger	Beryllium copper, gold plated

How to Order	
Part Number	101294-000

#### 100803 Probe

Also available as Connector Probes



Probe Specifications	
Minimum Centers	0.05 (1.27)
Current Rating	5 A continuous (individual probe in free air @ ambient temperature)
Spring Force	34 g @ 0.05 (1.27) travel
Typical Resistance	<50 mΩ
Maximum Travel	0.06 (1.52)
Working Travel	0.05 (1.27)

Materials	
Barrel	Nickel/silver, gold plated
Spring	Stainless steel, gold plated
Plunger	Beryllium copper, gold plated

How to Order	
Part Number	100803-011

# 101190 Probe

Also available as Connector Probes

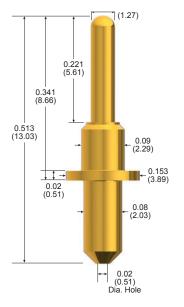


Probe Specifications	
Minimum Centers	0.10 (2.54)
Current Rating	15 A continuous (individual probe in free air @ ambient temperature)
Spring Force	74 g @ 0.067 (1.70) travel
Typical Resistance	<6 mΩ
Maximum Travel	0.10 (2.54)
Working Travel	0.067 (1.70)

Materials	
Barrel	Nickel/silver, gold plated
Spring	Stainless steel
Plunger	Beryllium copper, gold plated

How to Order	
Part Number	101190-002

## 100606 Probe

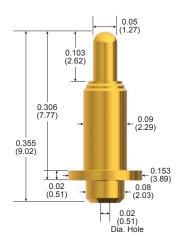


Probe Specifications	
Minimum Centers	0.175 (4.45)
Current Rating	15 A continuous (individual probe in free air @ ambient temperature)
Spring Force	176 g @ 0.06 (1.52) travel
Typical Resistance	<10 mΩ
Maximum Travel	0.09 (2.29)
Working Travel	0.06 (1.52)

Materials	
Barrel	Nickel/silver, gold plated
Spring	Stainless steel, gold plated
Plunger	Beryllium copper, gold plated
Bias Ball	Stainless steel

How to Order	
Part Number	100606-000

## 100891 Probe

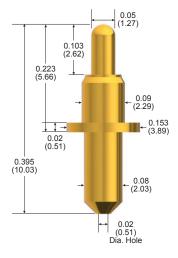


Probe Specifications	
Minimum Centers	0.175 (4.45)
Current Rating	15 A continuous (individual probe in free air @ ambient temperature)
Spring Force	256 g @ 0.067 (1.70) travel
Typical Resistance	<5 mΩ
Maximum Travel	0.10 (2.54)
Working Travel	0.067 (1.70)

Materials	
Barrel	Nickel/silver, gold plated
Spring	Stainless steel, gold plated
Plunger	Beryllium copper, gold plated

How to Order	
Part Number	100891-002

### 100410 Probe

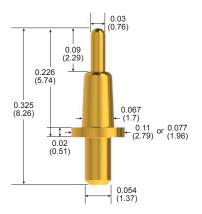


Probe Specifications	
Minimum Centers	0.175 (4.45)
Current Rating	15 A continuous (individual probe in free air @ ambient temperature)
Spring Force	176 g @ 0.06 (1.52) travel
Typical Resistance	<5 mΩ
Maximum Travel	0.09 (2.29)
Working Travel	0.06 (1.52)

Materials	
Barrel	Nickel/silver, gold plated
Spring	Stainless steel
Plunger	Beryllium copper, gold plated
Bias Ball	Stainless Steel

How to Order	
Part Number	100410-005

101050 Probe

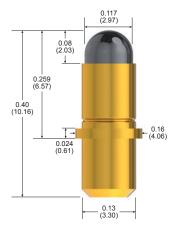


Probe Specifications	
Minimum Centers	0.125 (3.18)
Current Rating	10 A continuous (individual probe in free air @ ambient temperature)
Spring Force	65 g @ 0.06 (1.52) travel
Typical Resistance	<10 mΩ
Maximum Travel	0.09 (2.29)
Working Travel	0.06 (1.52)

Materials	
Barrel	Nickel/silver, gold plated
Spring	Stainless steel, passivated
Plunger	Beryllium copper, gold plated
Ball	Stainless steel, gold plated

How to Order	
Part Number	101050-003 (0.11 in. dia. flange) 101050-005 (0.077 in. dia. flange)

101402 Probe High Current



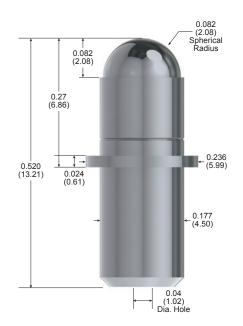
Probe Specifications	
Minimum Centers	0.175 (4.45)
Current Rating	20 A continuous (individual probe in free air @ ambient temperature)
Spring Force	275 g @ 0.05 (1.27) travel
Typical Resistance	<10 mΩ
Maximum Travel	0.08 (2.03)
Working Travel	0.05 (1.27)

Materials	
Barrel	Nickel/silver, gold plated
Spring	Stainless steel, passivated
Plunger	Brass, Duralloy™

How to Order	
Part Number	101402-000

## 100804 Probe

Also available as High Current Probes



Probe Specifications	
Minimum Centers	0.25 (6.35)
Current Rating	30 A continuous (individual probe in free air @ ambient temperature)
Spring Force	252 g @ 0.54 (1.37) travel
Typical Resistance	<5 mΩ
Maximum Travel	0.082 (2.08)
Working Travel	0.054 (1.37)

Materials	
Barrel	Brass, Duralloy™ plated
Spring	Stainless steel, passivated
Plunger	Brass, Duralloy™ plated

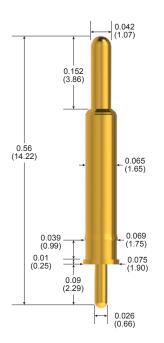
How to Order	
Part Number	100804-002

Dimensions are in inches (mm).

10

#### 101712 Probe

Also available as Connector Probes



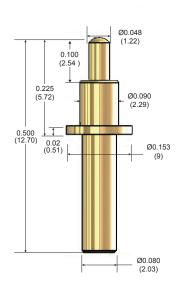
Probe Specifications	
Minimum Centers	0.10 (2.54)
Current Rating	3 A continuous (individual probe in free air @ ambient temperature)
Spring Force	102 g @ 0.06 (1.52) travel
Typical Resistance	<50 mΩ
Maximum Travel	0.12 (3.05)
Working Travel	0.06 (1.52)

Materials	
Barrel	Brass, gold plated
Spring	Stainless steel
Plunger	Brass, gold plated

How to Order	
Part Number	101712-000

# 101602 Probe

Environmentally sealed to IP67 rating



Probe Specifications	
Minimum Centers	.175 (4.44)
Current Rating	10 amps with 80° C rise (individual probe in free air @ ambient temperature)
Spring Force	6.7 oz. (190 g) @ .070 (1.77) travel
Typical Resistance	<10 mΩ
Maximum Travel	0.100 (2.54)
Working Travel	0.070 (1.77)

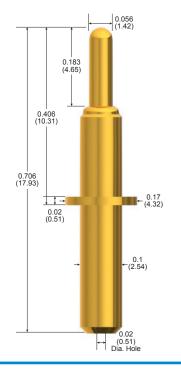
Materials	
Barrel	Nickel silver, gold plated
Spring	Stainless steel
Plunger	Full-hard beryllium copper, gold plated
Bias Ball	Stainless steel
O-ring	Silicone
Cap & Plug	Stainless steel, gold plated

# Solder Cup Dimensions and Specifications

## 101247 Probe

#### High Current

Also available as PCB Thru-hole



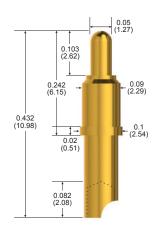
Probe Specifications	
Minimum Centers	0.20 (5.08)
Current Rating	20 A continuous (individual probe in free air @ ambient temperature)
Spring Force	332 g @ 0.147 (3.73) travel
Typical Resistance	<10 mΩ
Maximum Travel	0.180 (4.57)
Working Travel	0.147 (3.73)

Materials	
Barrel	Brass, gold plated
Spring	Stainless steel, passivated
Plunger	Beryllium copper, gold plated

How to Order	
Part Number	101247-001

# 101628 Probe High Current

Also available as PCB Thru-hole



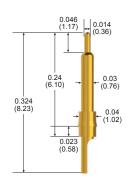
Probe Specifications	
Minimum Centers	0.125 (3.18)
Current Rating	25 A continuous (individual probe in free air @ ambient temperature)
Spring Force	150 g @ 0.04 (1.02) travel
Typical Resistance	<5 mΩ
Maximum Travel	0.04 (1.02)
Working Travel	0.04 (1.02)

Materials	
Barrel	Brass, gold plated
Spring	Music wire, nickel plated
Plunger	Beryllium copper, gold plated
Ball	Stainless steel

How to Order	
Part Number	101628-000

## 101679 Probe

Also available as Press-Fit




Probe Specifications	
Minimum Centers	0.055 (1.40)
Current Rating	3 A continuous (individual probe in free air @ ambient temperature)
Spring Force	37 g @ 0.023 (0.58) travel
Typical Resistance	<25 mΩ
Maximum Travel	0.023 (0.58)
Working Travel	0.023 (0.58)

Materials	
Barrel	Brass, gold plated
Spring	Stainless steel
Plunger	Brass, gold plated

How to Order	
Part Number	101679-000

#### 101119 Probe

Also available as PCB Thru-hole



Probe Specifications	
Minimum Centers	0.175 (4.45)
Current Rating	15 A continuous (individual probe in free air @ ambient temperature)
Spring Force	176 g @ 0.06 (1.52) travel
Typical Resistance	<10 mΩ
Maximum Travel	0.09 (2.29)
Working Travel	0.06 (1.52)

Materials	
Barrel	Nickel/silver, gold plated
Spring	Stainless steel
Plunger	Beryllium copper, gold plated
Bias Ball	Stainless steel
Receptacle	Nickel/silver, gold plated

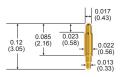
How to Order	
Part Number	101119-001

# Interposer

# **Dimensions and Specifications**

#### 101111 Probe

Also available as Solderless

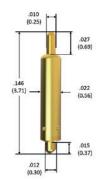


Probe Specifications		
Minimum Centers	0.029 (0.75)	
Current Rating	6 A continuous (individual probe in free air @ ambient temperature)	
Spring Force	43 g @ 0.022 (0.55) travel	
Typical Resistance	<50 mΩ	
Maximum Travel	0.025 (0.58)	
Working Travel	0.022 (0.55)	
	Materials	
Barrel	Phosphor bronze, gold plated	
Spring	Music wire, gold plated	
Plunger	Phosphor bronze, gold plated	
How to Order		

101111-008

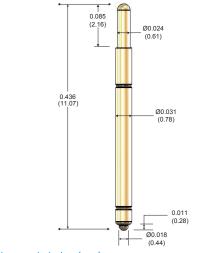
Part Number

### 102197 Probe



Probe Specifications	
Minimum Centers	0.040 (1.02)
Current Rating	6 A continuous (individual probe in free air @ ambient temperature)
Spring Force	1.4 oz (40 g) @ 0.014 (0.36) travel
Typical Resistance	<75 mΩ
Maximum Travel	0.020 (0.51)
Working Travel	0.014 (0.36)
	Materials
Barrel	Nickel silver, gold plated
Spring	Stainless steel, gold plated
Plunger & Post	Beryllium copper, gold plated
How to Order	
Part Number	102197-000

#### 101367 Probe



Probe Specifications		
Minimum Centers	0.039 (0.99)	
Current Rating	5 A continuous (individual probe in free air @ ambient temperature)	
Spring Force	3.7 oz (105 g) @ 0.030 (0.76) travel	
Typical Resistance	<25 mΩ	
Maximum Travel	0.057 (1.45)	
Working Travel	0.030 (0.76)	
Materials		
Barrel	Nickel silver, gold plated	
Spring	Stainless steel, gold plated	
Plunger & Post	Beryllium copper, gold plated	

How to Order	
Part Numbers	101367-001 (OAL: 0.436 in.) 101367-002 (OAL: 0.455 in.)



# Target Contacts

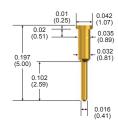
# **Dimensions and Specifications**

## PI-5327



## PI-5328

Also available as Press-fit



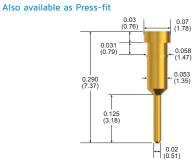
# Pin Specifications Mounting Hole 0.057 (1.45) Pin Material Brass Plating Material Gold over nickel

How to Order	
Part Number	305327-000

Pin Specifications	
Mounting Hole	0.034 (0.86)
Pin Material	Brass
Plating Material	Gold over nickel

How to Order	
Part Number	305328-000

# PI-5329




Pin Specifications		
Mounting Hole	0.057 (1.45)	
Pin Material	Brass	
Plating Material	Gold over nickel	

How to Order	
Part Number	305329-000

# PI-5330

Also available as Press-fit



Pin Specifications	
Mounting Hole	0.084 (2.15)
Pin Material	Brass
Plating Material	Gold over nickel

How to Order	
Part Number	305330-000



WA

NV

ID

ит

AZ

MEXICO

OR

S.CA

N.CA

#### INTERNATIONAL, ALASKA & HAWAII

Please contact one of the ISRs.

Courtney Darrah Inside Sales Representative cdarrah@keiconn.com 512-339-3324

Erin Gagne Inside Sales Representative egagne@keiconn.com 512-339-3331

Kevin Kientopf Inside Sales Representative kkientopf@keiconn.com 512-339-3315

Gabby Bozeman Inside Sales Representative gbozeman@keiconn.com 512-339-3325

John Davis Inside Sales Representative jdavis@keiconn.com 512-339-3311

> Erin Gagne Inside Sales Representative egagne@keiconn.com 512-339-3331

Courtney Darrah Inside Sales Representative cdarrah@keiconn.com 512-339-3324

#### John Davis

Inside Sales Representative jdavis@keiconn.com 512-339-3311

ĸγ

GA

ΤN

AL

MS

#### **Gabby Bozeman** Inside Sales Representative

gbozeman@keiconn.com 512-339-3325 Kevin Kientopf

Inside Sales Representative kkientopf@keiconn.com 512-339-3315

### Scott Kirchmeier

Regional Sales Manager sales@keiconn.com 619-247-0736 (M) 512-339-3312 (O)

North American Sales Support Coverage

мо

AR